MIG Specialist Datasets: Adult Social Care from Liquidlogic

Information Sheet

Product overview

Our Adult Social Care Dataset provides a real-time view of social care data from the Liquidlogic Adults' Social Care System (LAS) and is designed to provide clinicians with a more comprehensive view of a patient's medical history.

Features and benefits

The Adult Social Care Dataset from Liquidlogic is provided as a real-time HTML view or structured data and includes six categories of information:

- 1. Patient
- 2. Allocated Case Worker
- 3. Associated Carer
- 4. Disability
- 5. Risk Type
- 6. Case Details

Faster, improved decisions

Real-time data ensures that clinical decisions are based on up-to-date information. This saves time and effort for the clinician and leads to more satisfying encounters because time is not spent filling in the gaps.

Patients tell their story once

Bi-directional sharing between health and social care teams ensures patient care is better co-ordinated, which improves patient satisfaction and safety.

Improves safety of clinicians and patients

By having a complete picture of a patients' health and social care record, clinicians are better prepared for challenging situations. It also supports safeguarding work.

Our portfolio of Specialist
Datasets provide additional
feeds of real-time patient
information and can be used
alongside the Detailed Care
Record (DCR). External datasets
can also feed back into the
primary care record.

Our current datasets include:

- Adult Social Care Dataset from Liquidlogic
- Community, Mental and Child Health Dataset from Servelec Rio
- Acute Dataset from Teleologic
- EMIS Journal View last 12 months of Primary and Community Care encounters (EMIS only)
- Electronic Palliative Care Coordination systems (EPaCCs)
- Long term conditions and crisis care
- Special Patient Notes.

Please check out our <u>website</u> for more detail on our Specialist Datasets and solutions.

Saves time

Structured data can be seamlessly integrated within the consuming system with a single sign-on, this saves duplication of effort and errors in patient data management.

Supports data analysis

Structured data can be manipulated for analysis work and reporting to help improve care planning and monitor outcomes.



Case Study

Connecting live health and social care data across Cumbria

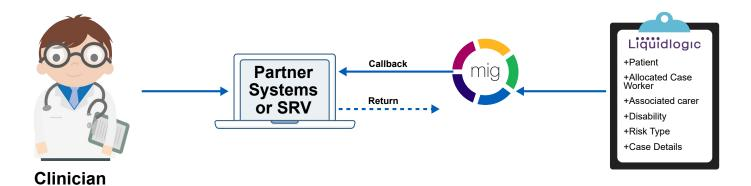
Healthcare professionals across Cumbria are benefiting from bi-directional data flows using technology from Healthcare Gateway. Since launching in the region in 2011, The Medical Interoperability Gateway (MIG) has provided live information and datasets for health and social care, when they need it. Part of a regional record sharing project, live data is now being viewed by health and social care professionals over 90,000 times per month. Read the case study here.



"To provide the best care possible for citizens we (health & social care) need to be able to share the right information in real time to our front line staff. Working with our Adult Social Care colleagues in Cumbria and utilising the MIG functionality has realised the vision of bi-directional real-time record sharing and will clearly benefit service users and staff, helping to make us a great place to be cared for and a great place to work."

Dr William Lumb, GP Sedbergh and Clinical Lead East integrated Care Community, Clinical Director Integrated Services Care Group, Bay Health & Care Partners

How does it work?



Watch a demo here:



Dataset contents

Patient subtab



Contents

Case Number

Consent Status Code

Consent Status Description

Duplicate Flag

Forename

Surname

Gender Code

Gender

Date of Birth

Approximate Data of Birth

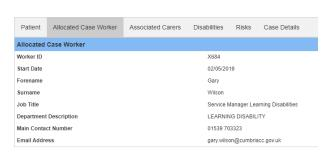
Date of Death

Ethnicity

Email Address

NHS Number

Allocated Case Worker subtab



Contents

Worker ID

Start date

Forename

Surname

Job Title

Department Description

Main Contact Number

Email Address

GPs spend almost a fifth of their time on social issues. By sharing the data we can understand a patient's full picture.



Associated Carer subtab

Contents



Person Case Number

Type Code

Description

Start Date

End Date

Forename

Surname

Gender Description

DOB

DOD

Main Carer

Next of Kin

Emergency Contact

Informal Carer

Key Holder

Advocate

Dependent

Household Member

Nearest Relative

Financial Agent

Power of Attorney

Parental Responsibility

Young Carer

Type Code

Description

Confidential

Start Date

End Date

UPRN

Building

Street

Secondary Name

Town

Postcode

Type Code

Description

Start Date

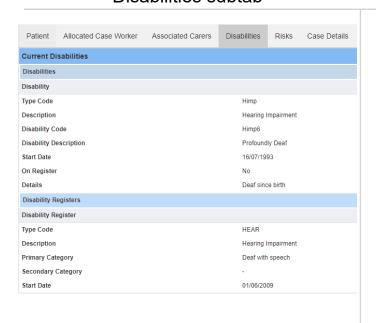
End Date

Primary

Value

Disabilities subtab

Contents



Type Code
Description
Disability Code
Disability Description
Start Date
On Register
Details
Type Code
Description

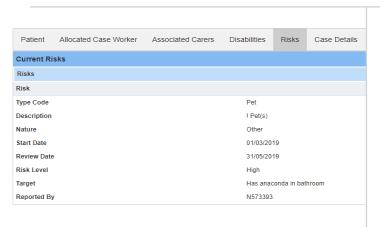
Primary Category

Secondary Category

Start Date

Risks subtab

Contents



Type Code
Description
Nature
Start Date
Review Date
Risk Level
Target
Reported By

Case Details subtab

Contents



Type

Start Date

Review Date

Comments

Category

Type

Creation Date

Criteria

Outcome ID

Category

Type

Status

Creation Date

Comments

Service Provision ID

Service Provision ID

Service Type

Service Name

Commissioned

Start Date

End Date

Comments

Provider Name

Provider Phone No

Consent Status Code

Restriction Message

Consent Status Description

Consent Comments

Worker ID

Start Date

Forename

Surname

Job Title

Department Description

Main Contact Number

Email Address

What next?

We offer a fully managed service which is tailored to your organisation with dedicated teams to support you.

Set-up

Our team of experienced PRINCE2 qualified project managers will support the integration process and work with your team to ensure the integration runs smoothly.

Dependencies

There are a number of variables that must be in place to utilise this dataset:

- Sharing agreements in place
- Consuming system accredited for Service Discovery Locator and DCRv2
- HSCN/N3 connection
- API from Liquidlogic.

If you would like to view this data within the EMIS Web frame, you would also need the MIG GP Consuming Portal to enable the views – please speak to us about this solution.

Cost

To find out how we can tailor a package for you, call 0845 601 2642 or **contact us.**

Our website is the best place to find out about our products and services.

Click here.



0845 601 2642

Get in touch

Email us

Disclaimer

No part of this document may be sold, hired, reproduced or transmitted in any form or by any means, electronic or mechanical, including photocopying, recording and information storage and retrieval systems for any other purpose than the purchaser's use without the express written permission of Healthcare Gateway.

Contact information

Unit 3 Rawdon Park, Green Lane, Rawdon, Leeds, LS19 7BA enquiries@healthcaregateway.co.uk www.healthcaregateway.co.uk 0845 601 2642